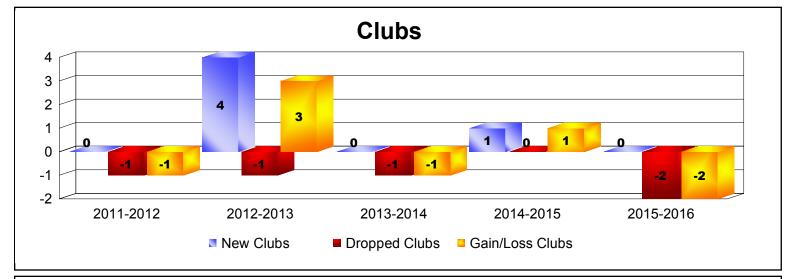
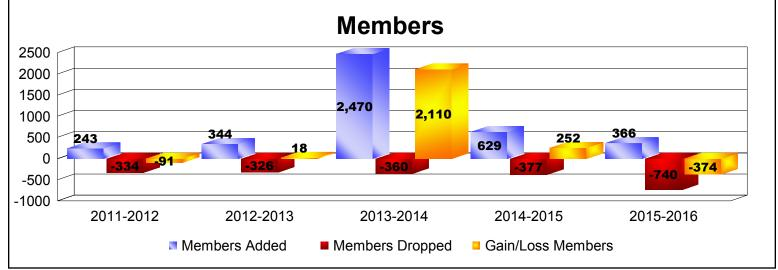
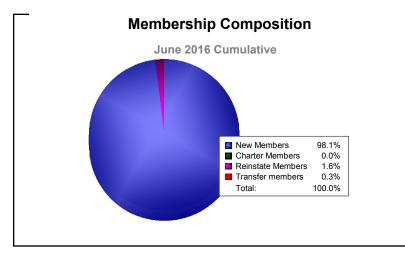
District 334 D

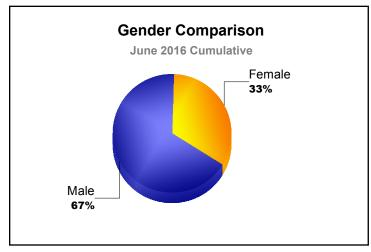
As of June 2016 Cumulative

Year	New Clubs	Dropped Clubs	Gain/ Loss Clubs	New Members	Charter Members	Reinstate Members	Transfer Members	Total Member Added	Total Members Dropped	Gain/ Loss Members
2011-2012	0	-1	-1	239	0	4	0	243	-334	-91
2012-2013	4	-1	3	252	90	1	1	344	-326	18
2013-2014	0	-1	-1	2463	0	4	3	2470	-360	2110
2014-2015	1	0	1	580	48	1	0	629	-377	252
2015-2016	0	-2	-2	359	0	6	1	366	-740	-374
Average	1	-1	0	779	28	3	1	810	-427	383









MBR0065 Page 1 of 1 9/15/2016 10:43:50AM